



NEWTON: 60-2572F.1





Elevation A Elevation B



Elevation C



2,611 sq ft



4 Bedrooms



3 Bathrooms





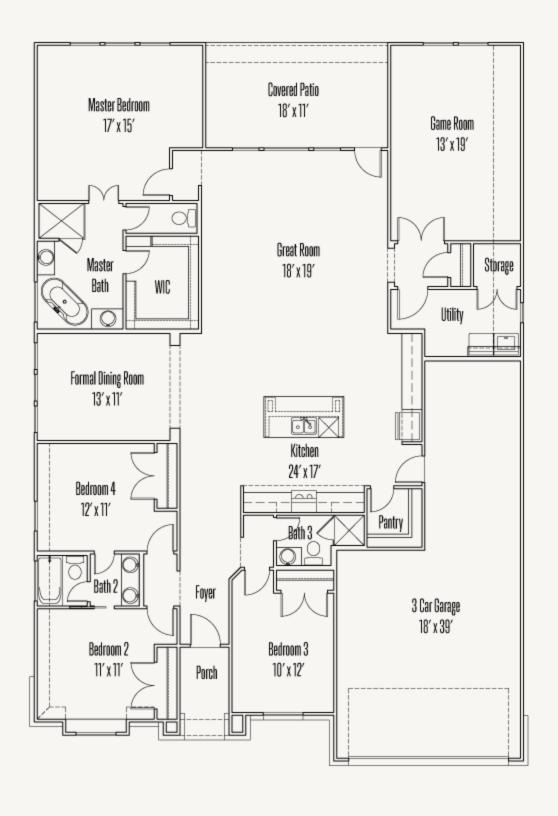
1 Story 3 Car Garage





NEWTON: 60-2572F.1

FLOOR PLAN_A

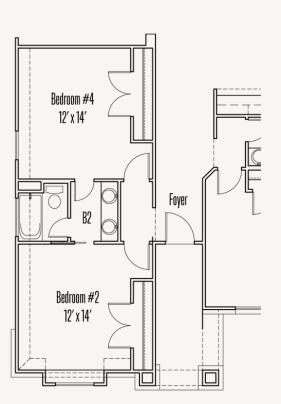




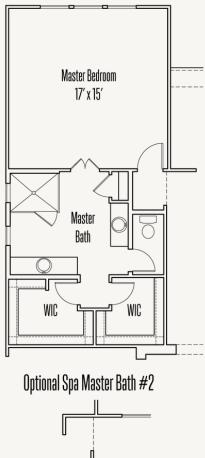


NEWTON: 60-2572F.1

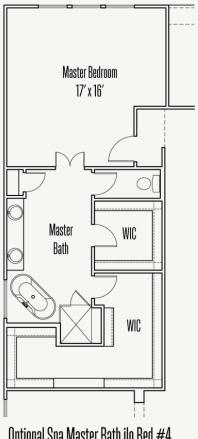
OPTIONS_1



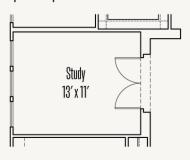
Optional Extended Bed #2 and Bedroom #4







Optional Spa Master Bath ilo Bed #4



Optional Study ilo Formal Dining Room





NEWTON: 60-2572F.1

OPTIONS_2

