



NEWTON: 60-2572F.1





Elevation A Elevation E



Elevation F









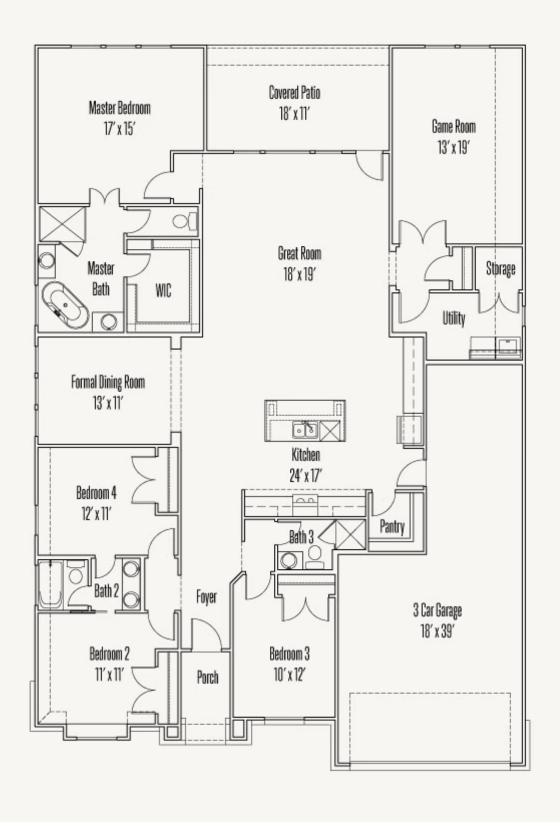


2,611 sq ft 4 Bedrooms 3 Bathrooms 1 Story 3 Car Garage



NEWTON: 60-2572F.1

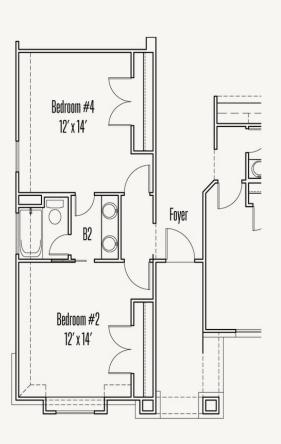
FLOOR PLAN_A



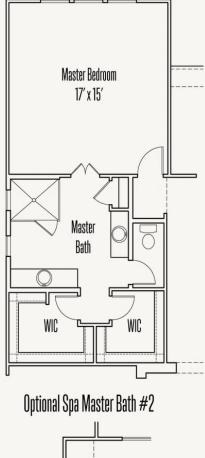


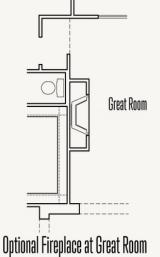
NEWTON: 60-2572F.1

OPTIONS_1

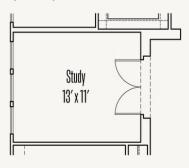


Optional Extended Bed #2 and Bedroom #4





Master Bedroom 17′ x 16′ Master WIC Bath WIC Optional Spa Master Bath ilo Bed #4



Optional Study ilo Formal Dining Room



NEWTON: 60-2572F.1

OPTIONS_2

